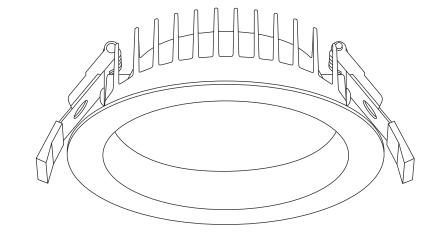
## Multiled DTL12 Recessed Tricolour LED Downlight Installation Guide







Scan to explore DTL12 online



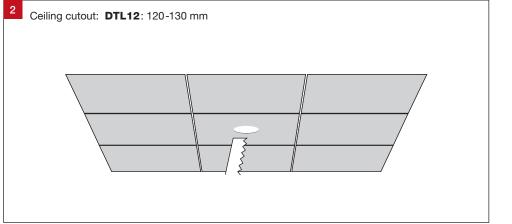
## For warranty information, please visit

trendlighting.com.au/warranty

## **Important Safety Information**

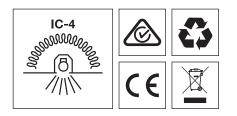
Please read these installation instructions carefully before installing this luminaire.

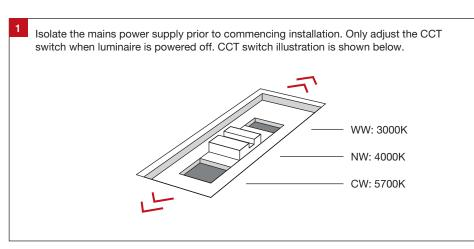
- This product must be installed by a licensed electrician in accordance with AS/NZS 3000 and local regulations.
- Isolate the mains power supply prior to installation.
- Only adjust the CCT switch when luminaire is powered off.
- Only reconnect mains power after installation is completed.
- No part of the luminaire should be altered or modified.
- This product is not user serviceable.

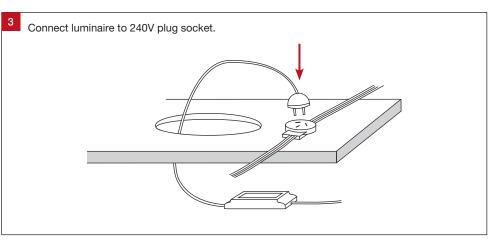


## Installation Notes

The Multiled range is IC-4 rated and can be installed in locations where it is covered or abutted with thermally insulating material in accordance with AS/NZS 60598.2.2:2016.







<sup>4</sup> Please ensure LED driver (A) is fixed above any insulation (B). Push springs upward and install luminaire into ceiling (C). Restore power once installation has been completed.

